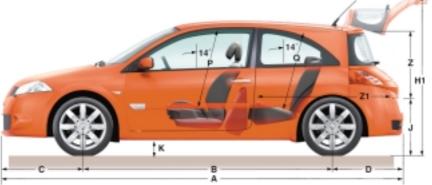

Mégane Renault Sport 3-door dimensions



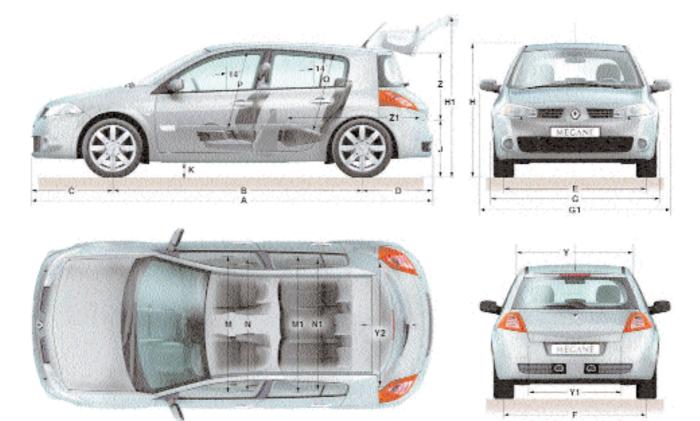






VOLU	ME (VDA) dm³	
	olume under rear shelf	330
Boot v	olume without rear shelf, loading to roof	420
	olume with rear seats folded, loading to roof	1,190
	NSIONS (mm)	
А	Overall length	4,228
В	Wheelbase	2,625
С	Front overhang	857
D	Rear overhang	754
E	Front track	1,517
F	Rear track	1,521
G	Overall width (body panels + side mouldings)	1,777
G1	Overall width (with mirrors)	2,026
Н	Unladen height	1,437
H1	Unladen height with hatch open	2,007
J	Unladen boot sill height	708
K	Ground clearance	120
М	Front elbow room	1,474
M1	Rear elbow room	1,468
Ν	Front shoulder room	1,404
N1	Rear shoulder room	1,390
Р	Front headroom measured at 14°	885
Q	Rear headroom measured at 14°	878
Y	Upper width of boot, maximum	1,070
Y1	Lower width of boot	880
Y2	Inside width between wheel arches	1,125
Z	Height of rear opening	815
Z1	Maximum loading length (with rear seats folded)	1,620

Mégane Renault Sport 5-door dimensions



VOLU	IME (VDA) dm³	
Boot	volume under rear shelf	330
Boot	volume without rear shelf, loading to roof	420
Boot	volume with rear seats folded, loading to roof	1,190
	NSIONS (mm)	
А	Overall length	4,228
В	Wheelbase	2,625
С	Front overhang	857
D	Rear overhang	754
E	Front track	1,517
F	Rear track	1,521
G	Overall width (body panels + side mouldings)	1,777
G1	Overall width (with mirrors)	2,026
Н	Unladen height	1,437
H1	Unladen height with hatch open	2,007
J	Unladen boot sill height	708
K	Ground clearance	120
М	Front elbow room	1,482
M1	Rear elbow room	1,456
Ν	Front shoulder room	1,409
N1	Rear shoulder room	1,380
Р	Front headroom measured at 14°	885
Q	Rear headroom measured at 14°	878
Y	Upper width of boot, maximum	1,070
Y1	Lower width of boot	880
Y2	Inside width between wheel arches	1,125
Z	Height of rear opening	815
Z1	Maximum loading length (with rear seats folded)	1,620

Technical Specification - Mégane Renault Sport

-	
HOMOLOGATION	
Homologation No (3/5 doors)	СМОМО6 / ВМОМО6
Fiscal power rating	14
Number of seats	5
ENGINE	
Emissions standard	IF Euro4
Engine type	F4Rt 774
Capacity (cc)	1,998
Bore x Stroke (mm)	82.7 x 93
Number of cylinders	4
,	
Compression ratio	9
Number of valves	16
Maximum power kW EC (bhp)	165 (225)
Maximum power speed (rpm)	5,500
Maximum torque Nm CEE (m.kg)	300 (30.6)
Maximum torque speed (rpm)	3,000
Fuel injection type	multipoint
	•
Fuel	super, lead-free, 95 & 98
Flywheel	Damping twin-mass
Catalytic converter	1 primary converter
	i prindry converter
GEARBOX	
Туре	ND0 000
Number of forward speeds	6
Gear ratios and theoretical speeds at 1000rpm (kph)	
1 st	13/41 (9.07 kph)
2 nd	18/35 (14.71 kph)
3 rd	28/39 (20.54 kph)
4 th	36/38 (27.10 kph)
5 th	42/34 (35.33 kph)
6 th	49/33 (42.45 kph)
STEERING	
Assistance	Electric, variable assistance
Turning circle between kerbs/walls (m)	10.35/11.25
Turns lock-to-lock	2.74
	2.74
FRONT SUSPENSION	
Tuna	on type with L-chaned lower arm and independent steering axis
Type MacPhers	on type with L-shaped lower arm and independent steering axis
Anti-roll bar (ø in mm)	
Anti-roll bar (ø in mm) REAR SUSPENSION	20
Anti-roll bar (ø in mm) REAR SUSPENSION Type	
Anti-roll bar (ø in mm) REAR SUSPENSION Type TYRES	20 Torsion beam
Anti-roll bar (ø in mm) REAR SUSPENSION Type TYRES	20 Torsion beam
Anti-roll bar (ø in mm) REAR SUSPENSION Type TYRES Standard tyres front/rear	20 Torsion beam Continental ContiSportContact 2 - 225 / 40 R18 92Y
Anti-roll bar (ø in mm) REAR SUSPENSION Type TYRES Standard tyres front/rear Standard rims front/rear	20 Torsion beam
Anti-roll bar (ø in mm) REAR SUSPENSION Type TYRES Standard tyres front/rear	20 Torsion beam Continental ContiSportContact 2 - 225 / 40 R18 92Y
Anti-roll bar (ø in mm) REAR SUSPENSION Type TYRES Standard tyres front/rear Standard rims front/rear	20 Torsion beam Continental ContiSportContact 2 - 225 / 40 R18 92Y
Anti-roll bar (ø in mm) REAR SUSPENSION Type TYRES Standard tyres front/rear Standard rims front/rear BRAKES Braking circuit	20 Torsion beam Continental ContiSportContact 2 - 225 / 40 R18 92Y 7.5 J 18 Double X-circuit
Anti-roll bar (ø in mm) REAR SUSPENSION Type TYRES Standard tyres front/rear Standard rims front/rear BRAKES Braking circuit ABS	20 Torsion beam Continental ContiSportContact 2 - 225 / 40 R18 92Y 7.5 J 18 Double X-circuit BOSCH 8.0
Anti-roll bar (ø in mm) REAR SUSPENSION Type TYRES Standard tyres front/rear Standard rims front/rear BRAKES Braking circuit ABS EBD	20 Torsion beam Continental ContiSportContact 2 - 225 / 40 R18 92Y 7.5 J 18 Double X-circuit BOSCH 8.0 Yes
Anti-roll bar (ø in mm) REAR SUSPENSION Type TYRES Standard tyres front/rear Standard rims front/rear BRAKES Braking circuit ABS	20 Torsion beam Continental ContiSportContact 2 - 225 / 40 R18 92Y 7.5 J 18 Double X-circuit BOSCH 8.0
Anti-roll bar (ø in mm) REAR SUSPENSION Type TYRES Standard tyres front/rear Standard rims front/rear BRAKES Braking circuit ABS EBD ESP	20 Torsion beam Continental ContiSportContact 2 - 225 / 40 R18 92Y 7.5 J 18 Double X-circuit BOSCH 8.0 Yes
Anti-roll bar (ø in mm) REAR SUSPENSION Type TYRES Standard tyres front/rear Standard rims front/rear BRAKES Braking circuit ABS EBD ESP Servo: single (S), double (D) - ø ('')	20 Torsion beam Continental ContiSportContact 2 - 225 / 40 R18 92Y 7.5 J 18 Double X-circuit BOSCH 8.0 Yes Yes S - 11"
Anti-roll bar (ø in mm) REAR SUSPENSION Type TYRES Standard tyres front/rear Standard rims front/rear BRAKES Braking circuit ABS EBD ESP Servo: single (S), double (D) - ø ('') F: plain disc (DP), vent.disc (DV) ø (mm)	20 Torsion beam Continental ContiSportContact 2 - 225 / 40 R18 92Y 7.5 J 18 Double X-circuit BOSCH 8.0 Yes Yes S - 11" DV (312) - 4-pot calipers
Anti-roll bar (ø in mm) REAR SUSPENSION Type TYRES Standard tyres front/rear Standard rims front/rear BRAKES Braking circuit ABS EBD ESP Servo: single (S), double (D) - ø ('') F: plain disc (DP), vent.disc (DV) ø (mm) AR: drum (T), plain disc (DP), vent.disc (DV) ø (mm)	20 Torsion beam Continental ContiSportContact 2 - 225 / 40 R18 92Y 7.5 J 18 Double X-circuit BOSCH 8.0 Yes Yes S - 11"
Anti-roll bar (ø in mm) REAR SUSPENSION Type TYRES Standard tyres front/rear Standard rims front/rear BRAKES Braking circuit ABS EBD ESP Servo: single (S), double (D) - ø ('') F: plain disc (DP), vent.disc (DV) ø (mm)	20 Torsion beam Continental ContiSportContact 2 - 225 / 40 R18 92Y 7.5 J 18 Double X-circuit BOSCH 8.0 Yes Yes S - 11" DV (312) - 4-pot calipers
Anti-roll bar (ø in mm) REAR SUSPENSION Type TYRES Standard tyres front/rear Standard rims front/rear BRAKES Braking circuit ABS EBD ESP Servo: single (S), double (D) - ø ('') F: plain disc (DP), vent.disc (DV) ø (mm) AR: drum (T), plain disc (DP), vent.disc (DV) ø (mm) PERFORMANCE	20 Torsion beam Continental ContiSportContact 2 - 225 / 40 R18 92Y 7.5 J 18 Double X-circuit BOSCH 8.0 Yes Yes S - 11" DV (312) - 4-pot calipers DP (300) - 1-pot calipers
Anti-roll bar (ø in mm) REAR SUSPENSION Type TYRES Standard tyres front/rear Standard rims front/rear BRAKES Braking circuit ABS EBD ESP Servo: single (S), double (D) - ø ('') F: plain disc (DP), vent.disc (DV) ø (mm) AR: drum (T), plain disc (DP), vent.disc (DV) ø (mm) PERFORMANCE Maximum speed (kph)	20 Torsion beam Continental ContiSportContact 2 - 225 / 40 R18 92Y 7.5 J 18 Double X-circuit BOSCH 8.0 Yes Yes S - 11" DV (312) - 4-pot calipers DP (300) - 1-pot calipers
Anti-roll bar (ø in mm) REAR SUSPENSION Type TYRES Standard tyres front/rear Standard rims front/rear BRAKES Braking circuit ABS EBD ESP Servo: single (S), double (D) - ø ('') F: plain disc (DP), vent.disc (DV) ø (mm) AR: drum (T), plain disc (DP), vent.disc (DV) ø (mm) PERFORMANCE Maximum speed (kph) 0 to 100 kph (sec)	20 Torsion beam Continental ContiSportContact 2 - 225 / 40 R18 92Y 7.5 J 18 Double X-circuit BOSCH 8.0 Yes Yes S - 11" DV (312) - 4-pot calipers DP (300) - 1-pot calipers DP (300) - 1-pot calipers
Anti-roll bar (ø in mm) REAR SUSPENSION Type TYRES Standard tyres front/rear Standard rims front/rear BRAKES Braking circuit ABS EBD ESP Servo: single (S), double (D) - ø ('') F: plain disc (DP), vent.disc (DV) ø (mm) AR: drum (T), plain disc (DP), vent.disc (DV) ø (mm) PERFORMANCE Maximum speed (kph) 0 to 100 kph (sec) 400m from rest (sec)	20 Torsion beam Continental ContiSportContact 2 - 225 / 40 R18 92Y 7.5 J 18 Double X-circuit BOSCH 8.0 Yes Yes S - 11" DV (312) - 4-pot calipers DP (300) - 1-pot calipers DP (300) - 1-pot calipers DP (300) - 1-pot calipers
Anti-roll bar (ø in mm) REAR SUSPENSION Type TYRES Standard tyres front/rear Standard rims front/rear BRAKES Braking circuit ABS EBD ESP Servo: single (S), double (D) - ø ('') F: plain disc (DP), vent.disc (DV) ø (mm) AR: drum (T), plain disc (DP), vent.disc (DV) ø (mm) PERFORMANCE Maximum speed (kph) 0 to 100 kph (sec)	20 Torsion beam Continental ContiSportContact 2 - 225 / 40 R18 92Y 7.5 J 18 Double X-circuit BOSCH 8.0 Yes Yes S - 11" DV (312) - 4-pot calipers DP (300) - 1-pot calipers DP (300) - 1-pot calipers
Anti-roll bar (ø in mm) REAR SUSPENSION Type TYRES Standard tyres front/rear Standard rims front/rear BRAKES Braking circuit ABS EBD ESP Servo: single (S), double (D) - ø ('') F: plain disc (DP), vent.disc (DV) ø (mm) AR: drum (T), plain disc (DP), vent.disc (DV) ø (mm) PERFORMANCE Maximum speed (kph) 0 to 100 kph (sec) 400m from rest (sec)	20 Torsion beam Continental ContiSportContact 2 - 225 / 40 R18 92Y 7.5 J 18 Double X-circuit BOSCH 8.0 Yes Yes S - 11" DV (312) - 4-pot calipers DP (300) - 1-pot calipers DP (300) - 1-pot calipers DP (300) - 1-pot calipers
Anti-roll bar (ø in mm) REAR SUSPENSION Type TYRES Standard tyres front/rear Standard rims front/rear BRAKES Braking circuit ABS EBD ESP Servo: single (S), double (D) - ø ('') F: plain disc (DP), vent.disc (DV) ø (mm) AR: drum (T), plain disc (DP), vent.disc (DV) ø (mm) PERFORMANCE Maximum speed (kph) 0 to 100 kph (sec) 400m from rest (sec) FUEL CONSUMPTION TO STANDARD 93/116	20 Torsion beam Continental ContiSportContact 2 - 225 / 40 R18 92Y 7.5 J 18 Double X-circuit BOSCH 8.0 Yes Yes S - 11" DV (312) - 4-pot calipers DP (300) - 1-pot calipers DP (300) - 1-pot calipers 236 6.5 14.6 26.7
Anti-roll bar (\emptyset in mm) REAR SUSPENSION Type TYRES Standard tyres front/rear Standard rims front/rear BRAKES Braking circuit ABS EBD ESP Servo: single (S), double (D) - \emptyset (") F: plain disc (DP), vent.disc (DV) \emptyset (mm) AR: drum (T), plain disc (DV) \emptyset (mm) PERFORMANCE Maximum speed (kph) 0 to 100 kph (sec) 400m from rest (sec) 1000m from rest (sec) FUEL CONSUMPTION TO STANDARD 93/116 CO ₂ emissions (g/km)	20 Torsion beam Continental ContiSportContact 2 - 225 / 40 R18 92Y 7.5 J 18 Double X-circuit BOSCH 8.0 Yes Yes S - 11" DV (312) - 4-pot calipers DP (300) - 1-pot calipers DP (300) - 1-pot calipers 236 6.5 14.6 26.7
Anti-roll bar (ø in mm) REAR SUSPENSION Type TYRES Standard tyres front/rear Standard rims front/rear BRAKES Braking circuit ABS EBD ESP Servo: single (S), double (D) - ø ('') F: plain disc (DP), vent.disc (DV) ø (mm) AR: drum (T), plain disc (DP), vent.disc (DV) ø (mm) PERFORMANCE Maximum speed (kph) 0 to 100 kph (sec) 400m from rest (sec) FUEL CONSUMPTION TO STANDARD 93/116	20 Torsion beam Continental ContiSportContact 2 - 225 / 40 R18 92Y 7.5 J 18 Double X-circuit BOSCH 8.0 Yes Yes S - 11" DV (312) - 4-pot calipers DP (300) - 1-pot calipers DP (300) - 1-pot calipers 236 6.5 14.6 26.7
Anti-roll bar (ø in mm) REAR SUSPENSION Type TYRES Standard tyres front/rear Standard rims front/rear BRAKES Braking circuit ABS EBD ESP Servo: single (S), double (D) - ø ('') F: plain disc (DP), vent.disc (DV) ø (mm) AR: drum (T), plain disc (DV) ø (mm) PERFORMANCE Maximum speed (kph) 0 to 100 kph (sec) 400m from rest (sec) 1000m from rest (sec) FUEL CONSUMPTION TO STANDARD 93/116 CO ₂ emissions (g/km) Urban driving	20 Torsion beam Continental ContiSportContact 2 - 225 / 40 R18 92Y 7.5 J 18 Double X-circuit BOSCH 8.0 Yes Yes S - 11" DV (312) - 4-pot calipers DP (300) - 1-pot calipers DP (300) - 1-pot calipers 236 6.5 14.6 26.7 209 11.5
Anti-roll bar (ø in mm) REAR SUSPENSION Type TYRES Standard tyres front/rear Standard rims front/rear BRAKES Braking circuit ABS EBD ESP Servo: single (S), double (D) - ø ('') F: plain disc (DP), vent.disc (DV) ø (mm) AR: drum (T), plain disc (DV) ø (mm) PERFORMANCE Maximum speed (kph) 0 to 100 kph (sec) 400m from rest (sec) 1000m from rest (sec) FUEL CONSUMPTION TO STANDARD 93/116 CO ₂ emissions (g/km) Urban driving Extra-urban driving	20 Torsion beam Continental ContiSportContact 2 - 225 / 40 R18 92Y 7.5 J 18 Double X-circuit BOSCH 8.0 Yes Yes S - 11" DV (312) - 4-pot calipers DP (300) - 1-pot calipers DP (300) - 1-pot calipers 236 6.5 14.6 26.7 209 11.5 7
Anti-roll bar (ø in mm) REAR SUSPENSION Type TYRES Standard tyres front/rear Standard rims front/rear BRAKES Braking circuit ABS EBD ESP Servo: single (S), double (D) - ø ('') F: plain disc (DP), vent.disc (DV) ø (mm) AR: drum (T), plain disc (DP), vent.disc (DV) ø (mm) PERFORMANCE Maximum speed (kph) 0 to 100 kph (sec) 400m from rest (sec) FUEL CONSUMPTION TO STANDARD 93/116 CO ₂ emissions (g/km) Urban driving Extra-urban driving Mixed	20 Torsion beam Continental ContiSportContact 2 - 225 / 40 R18 92Y 7.5 J 18 Double X-circuit BOSCH 8.0 Yes Yes S - 11" DV (312) - 4-pot calipers DP (300) - 1-pot calipers DP (300) - 1-pot calipers 236 6.5 14.6 26.7 209 11.5
Anti-roll bar (ø in mm) REAR SUSPENSION Type TYRES Standard tyres front/rear Standard rims front/rear BRAKES Braking circuit ABS EBD ESP Servo: single (S), double (D) - ø ('') F: plain disc (DP), vent.disc (DV) ø (mm) AR: drum (T), plain disc (DV) ø (mm) PERFORMANCE Maximum speed (kph) 0 to 100 kph (sec) 400m from rest (sec) 1000m from rest (sec) FUEL CONSUMPTION TO STANDARD 93/116 CO ₂ emissions (g/km) Urban driving Extra-urban driving	20 Torsion beam Continental ContiSportContact 2 - 225 / 40 R18 92Y 7.5 J 18 Double X-circuit BOSCH 8.0 Yes Yes S - 11" DV (312) - 4-pot calipers DP (300) - 1-pot calipers DP (300) - 1-pot calipers 236 6.5 14.6 26.7 209 11.5 7
Anti-roll bar (ø in mm) REAR SUSPENSION Type TYRES Standard tyres front/rear Standard rims front/rear BRAKES Braking circuit ABS EBD ESP Servo: single (S), double (D) - ø ('') F: plain disc (DP), vent.disc (DV) ø (mm) AR: drum (T), plain disc (DV) ø (mm) PERFORMANCE Maximum speed (kph) 0 to 100 kph (sec) 400m from rest (sec) FUEL CONSUMPTION TO STANDARD 93/116 CO ₂ emissions (g/km) Urban driving Extra-urban driving Mixed CAPACITY	20 Torsion beam Continental ContiSportContact 2 - 225 / 40 R18 92Y 7.5 J 18 Double X-circuit BOSCH 8.0 Yes S - 11" DV [312] - 4-pot calipers DP [300] - 1-pot calipers DP [300] - 1-pot calipers 236 6.5 14.6 26.7 209 11.5 7 8.8
Anti-roll bar (\emptyset in mm) REAR SUSPENSION Type TYRES Standard tyres front/rear Standard rims front/rear BRAKES Braking circuit ABS EBD ESP Servo: single (S), double (D) - \emptyset (") F: plain disc (DP), vent.disc (DV) \emptyset (mm) AR: drum (T), plain disc (DV) \emptyset (mm) PERFORMANCE Maximum speed (kph) 0 to 100 kph (sec) 400m from rest (sec) FUEL CONSUMPTION TO STANDARD 93/116 CO ₂ emissions (g/km) Urban driving Extra-urban driving Mixed CAPACITY Fuel tank (litres)	20 Torsion beam Continental ContiSportContact 2 - 225 / 40 R18 92Y 7.5 J 18 Double X-circuit BOSCH 8.0 Yes Yes S - 11" DV (312) - 4-pot calipers DP (300) - 1-pot calipers DP (300) - 1-pot calipers 236 6.5 14.6 26.7 209 11.5 7
Anti-roll bar (ø in mm) REAR SUSPENSION Type TYRES Standard tyres front/rear Standard rims front/rear BRAKES Braking circuit ABS EBD ESP Servo: single (S), double (D) - ø ('') F: plain disc (DP), vent.disc (DV) ø (mm) AR: drum (T), plain disc (DP), vent.disc (DV) ø (mm) PEFFORMANCE Maximum speed (kph) 0 to 100 kph (sec) 400m from rest (sec) FUEL CONSUMPTION TO STANDARD 93/116 CO ₂ emissions (g/km) Urban driving Extra-urban driving Mixed CAPACITY Fuel tank (litres) WEIGHTS (kg)	20 Torsion beam Continental ContiSportContact 2 - 225 / 40 R18 92Y 7.5 J 18 Double X-circuit BOSCH 8.0 Yes S - 11" DV (312) - 4-pot calipers DP (300) - 1-pot calipers DP (300) - 1-pot calipers 236 6.5 14.6 26.7 209 11.5 7 8.8 60
Anti-roll bar (\emptyset in mm) REAR SUSPENSION Type TYRES Standard tyres front/rear Standard rims front/rear BRAKES Braking circuit ABS EBD ESP Servo: single (S), double (D) - \emptyset (") F: plain disc (DP), vent.disc (DV) \emptyset (mm) AR: drum (T), plain disc (DV) \emptyset (mm) PERFORMANCE Maximum speed (kph) 0 to 100 kph (sec) 400m from rest (sec) FUEL CONSUMPTION TO STANDARD 93/116 CO ₂ emissions (g/km) Urban driving Extra-urban driving Mixed CAPACITY Fuel tank (litres)	20 Torsion beam Continental ContiSportContact 2 - 225 / 40 R18 92Y 7.5 J 18 Double X-circuit BOSCH 8.0 Yes S - 11" DV [312] - 4-pot calipers DP [300] - 1-pot calipers DP [300] - 1-pot calipers 236 6.5 14.6 26.7 209 11.5 7 8.8
Anti-roll bar (ø in mm) REAR SUSPENSION Type TYRES Standard tyres front/rear Standard rims front/rear BRAKES Braking circuit ABS EBD ESP Servo: single (S), double (D) - ø ('') F: plain disc (DP), vent.disc (DV) ø (mm) AR: drum (T), plain disc (DV) ø (mm) PEFFORMANCE Maximum speed (kph) 0 to 100 kph (sec) 400m from rest (sec) 1000m from rest (sec) FUEL CONSUMPTION TO STANDARD 93/116 CO ₂ emissions (g/km) Urban driving Extra-urban driving Mixed CAPACITY Fuel tank (litres) WEIGHTS (kg) Unladen, running order, on front	20 Torsion beam Continental ContiSportContact 2 - 225 / 40 R18 92Y 7.5 J 18 Double X-circuit BOSCH 8.0 Yes S - 11" DV (312) - 4-pot calipers DP (300) - 1-pot calipers DP (300) - 1-pot calipers 236 6.5 14.6 26.7 209 11.5 7 8.8 60
Anti-roll bar (ø in mm) REAR SUSPENSION Type TYRES Standard tyres front/rear Standard rims front/rear BRAKES Braking circuit ABS EBD ESP Servo: single (S), double (D) - ø ('') F: plain disc (DP), vent.disc (DV) ø (mm) AR: drum (T), plain disc (DP), vent.disc (DV) ø (mm) PEFFORMANCE Maximum speed (kph) 0 to 100 kph (sec) 400m from rest (sec) FUEL CONSUMPTION TO STANDARD 93/116 CO ₂ emissions (g/km) Urban driving Extra-urban driving Mixed CAPACITY Fuel tank (litres) WEIGHTS (kg) Unladen, running order, on front Unladen, running order, on rear (3/5 doors)	20 Torsion beam Continental ContiSportContact 2 - 225 / 40 R18 92Y 7.5 J 18 Double X-circuit BOSCH 8.0 Yes S - 11" DV (312) - 4-pot calipers DP (300) - 1-pot calipers DP (300) - 1-pot calipers 236 6.5 14.6 26.7 209 11.5 7 8.8 60 60
Anti-roll bar (ø in mm)REAR SUSPENSIONTypeTYRESStandard tyres front/rearStandard rims front/rearBRAKESBraking circuitABSEBDESPServo: single (S), double (D) - Ø (``)F: plain disc (DP), vent.disc (DV) Ø (mm)AR: drum (T), plain disc (DP), vent.disc (DV) Ø (mm)PEFFORMANCEMaximum speed (kph)0 to 100 kph (sec)400m from rest (sec)1000m from rest (sec)FUEL CONSUMPTION TO STANDARD 93/116CO2 emissions (g/km)Urban drivingExtra-urban drivingMixedCAPACITYFuel tank (litres)WEIGHTS (kg)Unladen, running order, on frontUnladen, running order, on rear (3/5 doors)Max permitted (MGVW)	20 Torsion beam Continental ContiSportContact 2 - 225 / 40 R18 92Y 7.5 J 18 Double X-circuit BOSCH 8.0 Yes S - 11" DV (312) - 4-pot calipers DP (300) - 1-pot calipers DP (300) - 1-pot calipers 236 6.5 14.6 26.7 209 11.5 7 8.8 60 60 60 865 490 / 510 1,800 / 1,820
Anti-roll bar (ø in mm) REAR SUSPENSION Type TYRES Standard tyres front/rear Standard rims front/rear BRAKES Braking circuit ABS EBD ESP Servo: single (S), double (D) - ø ('') F: plain disc (DP), vent.disc (DV) ø (mm) AR: drum (T), plain disc (DP), vent.disc (DV) ø (mm) PEFFORMANCE Maximum speed (kph) 0 to 100 kph (sec) 400m from rest (sec) FUEL CONSUMPTION TO STANDARD 93/116 CO ₂ emissions (g/km) Urban driving Extra-urban driving Mixed CAPACITY Fuel tank (litres) WEIGHTS (kg) Unladen, running order, on front Unladen, running order, on rear (3/5 doors)	20 Torsion beam Continental ContiSportContact 2 - 225 / 40 R18 92Y 7.5 J 18 Double X-circuit BOSCH 8.0 Yes S - 11" DV (312) - 4-pot calipers DP (300) - 1-pot calipers DP (300) - 1-pot calipers 236 6.5 14.6 26.7 209 11.5 7 8.8 60 60
Anti-roll bar (ø in mm)REAR SUSPENSIONTypeTYRESStandard tyres front/rearStandard rims front/rearBRAKESBraking circuitABSEBDESPServo: single (S), double (D) - Ø (")F: plain disc (DP), vent.disc (DV) Ø (mm)AR: drum (T), plain disc (DP), vent.disc (DV) Ø (mm)PEFFORMANCEMaximum speed (kph)0 to 100 kph (sec)400m from rest (sec)1000m from rest (sec)FUEL CONSUMPTION TO STANDARD 93/116CO2 emissions (g/km)Urban drivingExtra-urban drivingMixedCAPACITYFuel tank (litres)WEIGHTS (kg)Unladen, running order, on frontUnladen, running order, on rear (3/5 doors)Max permitted (MGVW)Within MGVW, max permitted on front	20 Torsion beam Continental ContiSportContact 2 - 225 / 40 R18 92Y 7.5 J 18 Double X-circuit BOSCH 8.0 Yes S - 11" DV (312) - 4-pot calipers DP (300) - 1-pot calipers DP (300) - 1-pot calipers 236 6.5 14.6 26.7 209 11.5 7 8.8 60 60 60 865 490 / 510 1,800 / 1,820
Anti-roll bar (ø in mm)REAR SUSPENSIONTypeTYRESStandard tyres front/rearStandard rims front/rearBRAKESBraking circuitABSEBDESPServo: single (S), double (D) - Ø (")F: plain disc (DP), vent.disc (DV) Ø (mm)AR: drum (T), plain disc (DP), vent.disc (DV) Ø (mm)AR: drum (T), plain disc (DP), vent.disc (DV) Ø (mm)PEFFORMANCEMaximum speed (kph)0 to 100 kph (sec)400m from rest (sec)1000m from rest (sec)FUEL CONSUMPTION TO STANDARD 93/116CO2 emissions (g/km)Urban drivingExtra-urban drivingMixedCAPACITYFuel tank (litres)WEIGHTS (kg)Unladen, running order, on frontUnladen, running order, on rear (3/5 doors)Max permitted (MGVW)Within MGVW, max permitted on frontWithin MGVW, max permitted on rear	20 Torsion beam Continental ContiSportContact 2 - 225 / 40 R18 92Y 7.5 J 18 Double X-circuit BOSCH 8.0 Yes S - 11" DV (312) - 4-pot calipers DP (300) - 1-pot calipers DP (300) - 1-pot calipers 236 6.5 14.6 26.7 209 11.5 7 8.8 60 865 490 / 510 1,800 / 1,820 1,060 930
Anti-roll bar (ø in mm) REAR SUSPENSION Type TYRES Standard tyres front/rear Standard rims front/rear BRAKES Braking circuit ABS EBD ESP Servo: single (S), double (D) - ø ('') F: plain disc (DP), vent.disc (DV) ø (mm) AR: drum (T), plain disc (DP), vent.disc (DV) ø (mm) PEFFORMANCE Maximum speed (kph) 0 to 100 kph (sec) 400m from rest (sec) 1000m from rest (sec) FUEL CONSUMPTION TO STANDARD 93/116 CO ₂ emissions (g/km) Urban driving Extra-urban driving Mixed CAPACITY Fuel tank (litres) WEIGHTS (kg) Unladen, running order, on front Unladen, running order, on rear (3/5 doors) Max permitted (MGVW) Within MGVW, max permitted on front Within MGVW, max permitted on rear Max towing train weight (MTTW)	20 Torsion beam Continental ContiSportContact 2 - 225 / 40 R18 92Y 7.5 J 18 Double X-circuit BOSCH 8.0 Yes Yes S - 11" DV [312] - 4-pot calipers DP [300] - 1-pot calipers DP [300] - 1-pot calipers 236 6.5 14.6 26.7 209 11.5 7 8.8 60 60 865 490 / 510 1,800 / 1,820 1,060 930 2,500 / 2,550
Anti-roll bar (ø in mm)REAR SUSPENSIONTypeTYRESStandard tyres front/rearStandard rims front/rearBRAKESBraking circuitABSEBDESPServo: single (S), double (D) - Ø (")F: plain disc (DP), vent.disc (DV) Ø (mm)AR: drum (T), plain disc (DP), vent.disc (DV) Ø (mm)AR: drum (T), plain disc (DP), vent.disc (DV) Ø (mm)PEFFORMANCEMaximum speed (kph)0 to 100 kph (sec)400m from rest (sec)1000m from rest (sec)FUEL CONSUMPTION TO STANDARD 93/116CO2 emissions (g/km)Urban drivingExtra-urban drivingMixedCAPACITYFuel tank (litres)WEIGHTS (kg)Unladen, running order, on frontUnladen, running order, on rear (3/5 doors)Max permitted (MGVW)Within MGVW, max permitted on frontWithin MGVW, max permitted on rearMax towing train weight (MTTW)Max braked trailer (within MTTR)	20 Torsion beam Continental ContiSportContact 2 - 225 / 40 R18 92Y 7.5 J 18 Double X-circuit BOSCH 8.0 Yes S - 11" DV [312] - 4-pot calipers DP [300] - 1-pot calipers DP [300] - 1-pot calipers 236 6.5 14.6 26.7 209 11.5 7 8.8 60 60 865 490 / 510 1,800 / 1,820 1,060 930 2,500 / 2,550 1,000
Anti-roll bar (ø in mm) REAR SUSPENSION Type TYRES Standard tyres front/rear Standard rims front/rear BRAKES Braking circuit ABS EBD ESP Servo: single (S), double (D) - ø ('') F: plain disc (DP), vent.disc (DV) ø (mm) AR: drum (T), plain disc (DP), vent.disc (DV) ø (mm) PEFFORMANCE Maximum speed (kph) 0 to 100 kph (sec) 400m from rest (sec) 1000m from rest (sec) FUEL CONSUMPTION TO STANDARD 93/116 CO ₂ emissions (g/km) Urban driving Extra-urban driving Mixed CAPACITY Fuel tank (litres) WEIGHTS (kg) Unladen, running order, on front Unladen, running order, on rear (3/5 doors) Max permitted (MGVW) Within MGVW, max permitted on front Within MGVW, max permitted on rear Max towing train weight (MTTW)	20 Torsion beam Continental ContiSportContact 2 - 225 / 40 R18 92Y 7.5 J 18 Double X-circuit BOSCH 8.0 Yes Yes S - 11" DV [312] - 4-pot calipers DP [300] - 1-pot calipers DP [300] - 1-pot calipers 236 6.5 14.6 26.7 209 11.5 7 8.8 60 60 865 490 / 510 1,800 / 1,820 1,060 930 2,500 / 2,550